

Product Specifications



Introducing the Vista Seating range – a practical and versatile solution for any office setting. With four distinct models to choose from – Swivel, Glide, Pivot, and Rise – we've got your meeting rooms, breakout areas, and conference spaces sorted.

For those looking to maximize space efficiency, the Vista Glide is your go-to choice. Stackable up to 15 chairs high or 10 chairs high on a link trolley. Set up and pack down has never been faster or easier. Alternatively, when you need a bird's eye view of the office cafeteria, you're able to sit up tall with the Vista Rise.

A 360-degree range on both the Swivel and Pivot models means that you can easily turn your life around. Both chairs feature a contoured seat and backrest in your choice of upholstery colour. While the Pivot has four fixed legs, the Swivel comes with a sturdy nylon 5-star base and 60mm castors on each foot. Taking functionality a step further, the Swivel features ergonomic armrests for additional comfort during long workdays. On top of their impressive 140kg weight rating, the entire Vista range is covered by industry-best 10-year warranty.

Key Features A A B



A. Moulded Seat & Back
Single moulded polypropylene
shell is comfortable, robust, easy
to clean and is available
in multiple colours.



B. Fast AssemblyIncludes required tool
'bits' and configured to
make assembly time
even faster.



C. Seat UpholsteryGlide & Rise can be upgraded with moulded foam and upholstered with premium fabric in matching colours.
Comes standard on Swivel and Pivot.



D. Strong & DurableConstructed from strong, rigid,
steel frame provides 140kg
weight rating that is very light
and easy to carry.

In **Detail**



Space Saving

Vista Glide can be stacked up to 15 high, or 10 high on a trolley for easier management in mass seating applications.



Warranty

10 year warranty is the best in it's class giving you peace of mind for years to come.



Versatile Designs

The Vista range is perfect to use throughout the office from meeting rooms to breakout and conference areas.




Heavy-Duty Castors

Vista Swivel has 60mm heavy-duty swivel castors for greater mobility around the office.







Vista Range Colours





Vista Rise

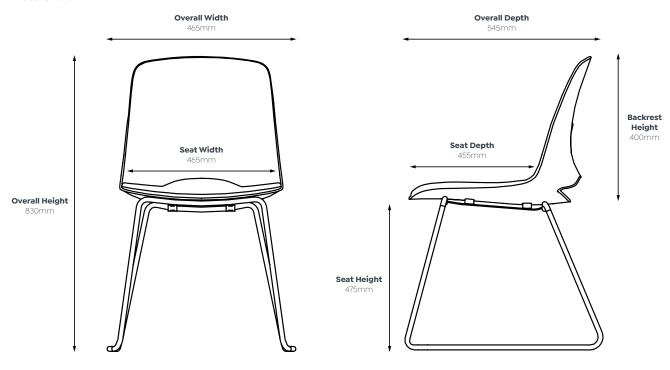


Vista Swivel

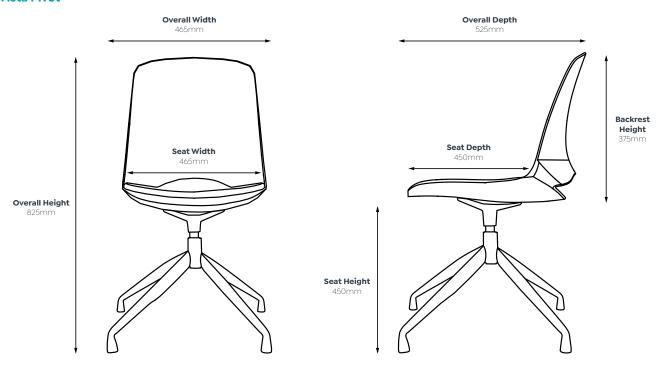


Dimension Specifications

Vista Glide

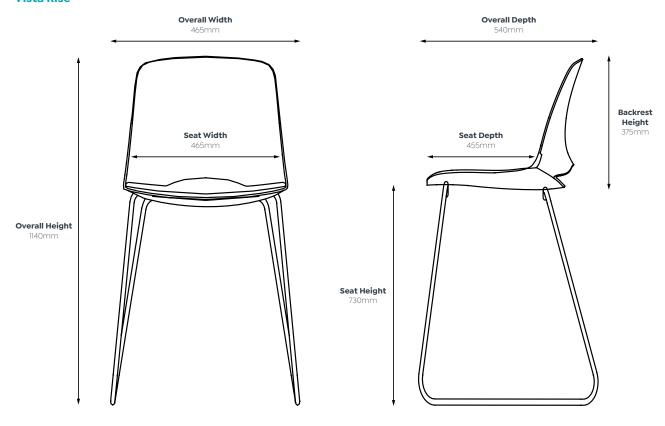


Vista Pivot

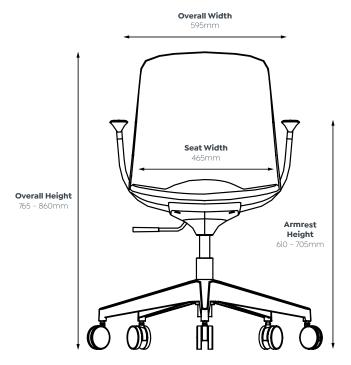


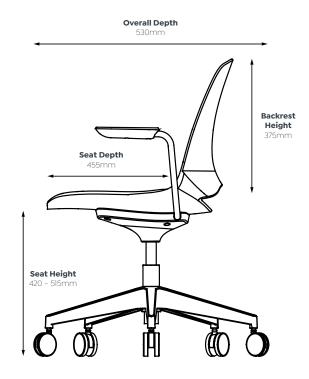
Dimension Specifications

Vista Rise



Vista Swivel





Cheat Sheet Quick Guide

Standard Features

Single moulded polypropylene shell is comfortable, robust, easy to clean and is available in a multiple choice of colours

Fast assembly time

Swivel and Pivot models come standard with premium, high resistant moulded foam and upholstered in high quality fabric with mulitple colours to choose from

Frame constructed from rigid, steel that is very durable, light and easy to carry

140kg weight rating


10 year warranty

The Vista range is perfect to use throughout the office from meeting and visitor rooms to breakout or conference and training areas Vista Swivel models have 60mm heavy-duty swivel castors for greater mobility around the office

Vista Glide models can also be stacked up to 15 high, or 10 high on a trolley for easier management in mass seating environments

Optional Upgrades

Glide and Rise models can be upgraded with premium high resistant moulded foam and upholstered in premium fabric in multiple colours



Fabric Colour Options

Glide / Rise / Swivel



















Black

Rust White

Sky

Moss

Rust White



